This paper has been archived

# Power Machine Learning at Scale

Mapping Parallelized Modeling-to-HPC Infrastructure on AWS

May 2019 For the latest technical content, see the AWS Whitepapers & Guides page:

https://aws.amazon.com/whitepapers



#### **Notices**

Customers are responsible for making their own independent assessment of the information in this document. This document: (a) is for informational purposes only, (b) represents current AWS product offerings and practices, which are subject to change without notice, and (c) does not create any commitments or assurances from AWS and its affiliates, suppliers or licensors. AWS products or services are provided "as is" without warranties, representations, or conditions of any kind, whether express or implied. The responsibilities and liabilities of AWS to its customers are controlled by AWS agreements, and this document is not part of, nor does it modify, any agreement between AWS and its customers.

© 2019 Amazon Web Services, Inc. or its affiliates. All rights reserved.

## Contents

1
2
6
9
12
13
14
14
14

#### Abstract

This white paper presents best practices for executing machine learning (ML) workflows at scale on AWS. It provides an overview of end-to-end considerations, challenges, and recommended solutions for architecting an infrastructure appropriate for ML use cases.

The intended audience for this white paper includes IT groups, enterprise architects, data scientists, and others interested in understanding the technical recommendations for executing parallelized modeling at scale using High Performance Computing (HPC) infrastructure on AWS.

## Are you Well-Architected?

The <u>AWS Well-Architected Framework</u> helps you understand the pros and cons of the decisions you make when building systems on AWS. Using the Framework allows you to learn architectural best practices for designing and operating reliable, secure, efficient, and cost-effective systems in the cloud.

In the <u>Machine Learning Lens</u>, we focus on how to design, deploy, and architect your machine learning workloads in the AWS Cloud. This lens adds to the best practices described in the Well-Architected Framework.

#### Introduction

Businesses are generating, storing, and analyzing more data than ever before. With the latest advances in machine learning (ML), there is a drive to use these vast datasets to build business outcomes. Although ML algorithms have been used for more than 20 years, recent increased momentum in ML adoption is due to advancements in algorithmic frameworks and the compute infrastructure used to run the algorithms, including computational accelerators. The resulting ability to iteratively and automatically apply complex mathematical calculations to datasets at scale within relatively short timeframes, has added a new dimension of possibilities for ML analytics. Enterprises increasingly rely on machine learning to automate tasks, provide personalized services to their end users, and increase efficiency of their operations by gathering and analyzing data from a variety of deployed devices and sensors. To leverage economies of scale and increased agility, companies are moving their ML workloads to the AWS Cloud. For example, Marinus Analytics is using face search and recognition technologies to combat human trafficking. Petabytes of patient data stored and analyzed in the Philips HealthSuite digital platform is being analyzed using ML methodologies. TuSimple is using ML in the AWS Cloud for the perceptual distance capabilities of their L4 autonomous driving systems.

The present capabilities to scale and accelerate ML workloads are based on High Performance Computing (HPC) methodologies and applications. Modern HPC can use Graphics Processing Units (GPUs) for general purpose computing (GPGPUs), massively parallel data storage, and low-latency, high-bandwidth network communication to solve compute and memory intensive problems. These problems are common to many scientific research domains, including climate research, fluid dynamics, and life sciences. These disciplines share computational needs with areas of ML, such as deep learning (DL). The computational demands of DL workloads make them ideal candidates to benefit from HPC methods.



#### **Data Management**

Data underpins every ML project and determines not only what ML approach is best, but also what infrastructure is most suitable to support it. Data sources, frequency of revisions or updates to the data, and where the data will be stored, are all fundamental questions that should be addressed before a project begins. It is not uncommon for data to require standardization, normalization, and enrichment before it can be analyzed using ML approaches. Although it is peripheral to traditional HPC or core ML offerings, AWS offers ETL (extract, transform, load) processing services that can help during the preprocessing stages of your project. There are a variety of ways that different machine learning analytical processes might ingest, create, and transfer data. To support each phase of these workflows, you must have storage infrastructure and data management tools. At each phase, you must consider the durability and availability of the data. To determine your storage requirements, you must consider the size of the dataset and the performance requirements for reading, writing, and transferring the data.

The amount of data required for any machine learning and deep learning predictive modeling application is directly proportional to the complexity of the problem and algorithm. To determine whether the dataset size is sufficient, many data scientists implement learning curves, k-fold cross validation resampling methods on smaller datasets, and assessing confidence intervals of final results. In addition, there are statistical heuristic methods for calculating an estimate for a suitable sample size based on the number of classes, input features, and model parameters that should be represented adequately by the training dataset. Therefore, datasets required for machine learning applications are often pulled from database warehouses, streaming IoT input, or centralized data lakes. Many customers use Amazon Simple Storage Service (Amazon S3) as a target endpoint for their training datasets. ETL processing services (Amazon Athena, AWS Glue, Amazon Redshift Spectrum) are functionally complementary and can be architected to preprocess datasets stored in or targeted to Amazon S3. In addition to transforming data with services like Amazon Athena and Amazon Redshift Spectrum, you can use services such as AWS Glue to provide metadata discovery and management features. The choice of ETL processing tool is also largely dictated by the type of data you have. For example, tabular data processing with Amazon Athena gives you the ability to manipulate your data files in Amazon S3 using Sequel Query Language (SQL). If your datasets or computations are not optimally compatible with SQL, you can use Amazon Glue to seamlessly run Spark Jobs (Scala and Python support) on data stored in your Amazon S3 buckets.



When you analyze the data, it is helpful to make a number of plots to visualize trends that might inform your data preprocessing and modeling choices. Visualizations can help identify accidental correlations, sampling biases, or non-response biases that are indicative of whether your dataset is representative enough, and will generalize well to new, unseen data. Data quality can be quantified by assessing frequency of errors or missing values, noise-to-signal ratio, and heterogeneity of data distribution. AWS offers two serverless options for visualizing data that have varying levels of appeal, depending on your preferences. If you prefer a Graphical User Interface (GUI), you can use Amazon QuickSight to build plots in an interactive dashboard using data stored in Amazon S3. If you are more comfortable writing code, Amazon SageMaker offers managed Jupyter Notebooks that you can connect to data in your Amazon S3 bucket, for visualization tasks, and to run Amazon Athena and AWS Glue jobs.

Improvements to the compute layer, which include faster processors and more cores, enables the processing of larger data workloads using increasingly complex algorithms. Unfortunately, these improvements result in storage I/O processing bottlenecks when you scale machine learning workloads. High performance parallelized file systems, where metadata and I/O are managed by multiple or all compute nodes, can alleviate bottlenecks that are introduced by file systems that rely on a single admin node for routing management. The latency and response times required to sync a parallel file system are determining factors in optimizing performance of parallelized file systems. Deep learning training applications need storage systems that can constantly feed data at low latencies and at high throughput. The I/O profiles for different machine learning and deep learning applications are varied and can be random, which results in significant performance challenges that you should carefully consider when you architect for your use case. For example, GPU-accelerated analytics often use large thread counts, each of which require low-latency access to segments of the data input. In the case of CNNs for object detection, random access enabled by streaming bandwidth and fast memory mapping improves performance. High performance, random segment I/O access optimizes performance of RNNs and NLP type studies. A common bottleneck at higher levels of compute is insufficient data flowing to GPU workers. To avoid stalls, AWS provides flexibility by allowing for multiple storage options to keep GPUs saturated. For applications running previous-generation NVIDIA GPUs, such as K80 P2 instances, Amazon S3 is sufficient to maintain desirable concurrency on I/O processing. For P3 instances that need high throughput, you can select a massively parallel file system, such as Amazon Elastic File System (Amazon EFS) or Amazon FSx for Lustre (Amazon FSx), to elastically scale to demand.

Moving a large dataset from one location to another can be an expensive process, so before you decide to move your data, make sure you have considered all the



requirements and implications. In situations where Amazon S3 reads are not expected to surpass the read performance abilities of Amazon S3, you don't need to move the data to a higher performance storage location. If your business needs don't require faster training speeds, you can train your models at slower speeds and use a storage location that matches those performance requirements.

In other situations, training speed can be essential to meeting your business needs. In these scenarios, migrating your prepared dataset to a parallel file system can unlock greater training performance. *Table 1* shows an example of some different file systems and the relative rate that they can transfer images to a compute cluster. This performance is only a single measurement and is only a suggestion for which file systems you could use for a given workload. The specifics of a given workload might change these results.

File System	Relative Speed
Amazon S3	<1.00
Amazon EFS	1
Amazon EBS	1.29
NVMe	1.4
RAMDisk	1.44
BeeGFS	1.6
Amazon FSx	>1.60

Table 1 – Comparison of the relative (to Amazon EFS) images per second	d
that each filesystem can load	

After a model is trained, the process of evaluating the model is often not as data dependent as the training step, which means you can store the evaluation data in Amazon S3. This enables you to leverage tools such as Amazon SageMaker Batch Transform to evaluate a model in a serverless environment.

For deployment, the data needs are highly dependent on the problem. If you will use the model for a batch transform, you can prepare the data in advance and give it to the model using either Amazon S3 or one of the other previously mentioned file systems. Currently, Amazon S3 single object uploads are capped at 5GB and file sizes are set at



up to 5TB. To determine which file system to use, consider the size of the data you need to process and your business requirements for processing speeds.

Real-time prediction systems are more complex because they are only considered *real-time* for a short duration. In these cases, you might have to analyze and adjust each step of the inference pipeline to ensure that inference times meet the requirements. For real-time inference on AWS, you can use an Amazon SageMaker Deployment with a server placed behind a load balancer that is auto-scaled to meet the API requests, which are sent to the model endpoint. Another option is to use Amazon Elastic Inference set to the correct amount of GPU-acceleration at reduced cost to provide scaled inference, without needing an oversized instance. Similarly, you can deploy popular deep learning framework models in SageMaker Neo to optimize the trained model for the targeted hardware platform.

In extreme cases, a SageMaker deployment might have too much latency. In these situations, to find the bottlenecks, you must perform an extensive audit of where the data for inference is coming from, it's path to the model, the hardware running the model, and the response pathway. Only then can you make an assessment about where you should deploy the model and how to perform the inference. In some cases, getting the data you need from the disparate data sources can be limiting and you must rearchitect your data access patterns to enable real-time inference. In other cases, you need to bring the model closer to the data sources. In these cases, you deploy the model at the edge to interact directly with data generators. Though AWS provides AWS IoT GreenGrass to deploy Amazon SageMaker models to edge devices, to properly implement your inference pipeline, you still must determine the data needs and customizations for your pipeline. If you are in this situation, to make sure that your model deployment is completed on time and to your performance needs, we recommend that you seek help from AWS Professional Services.



#### **Distributed Computation Frameworks**

In principle, distributed computation frameworks provide a protocol of data processing and node task distribution and management. Frameworks such as MapReduce and Apache Spark<sup>1</sup> also provide algorithms to split datasets into subsets and distribute them across nodes in a compute cluster. Running an Apache Spark cluster on Amazon EMR provides a managed framework that can process massive quantities of data. Amazon EMR supports many instance types, including cluster compute instances that have proportionally high CPU with increased network performance, which is well suited for HPC applications. In addition, you can connect an Amazon SageMaker notebook instance to a Spark EMR cluster to provide your users with a fully managed service for data science and machine learning workflows powered by a distributed framework for large dataset processing<sup>2</sup>.

When you perform deep learning (DL) at scale, for example, datasets are commonly too large to fit into memory and therefore require pre-processing steps to partition the datasets. In general, a best practice is to pack the data in parallel, distributed across multiple machines. You should do this in a single run, and split the data into a small number of files with a uniform number of partitions. When the data is partitioned, it is readily accessible and easily fed in as batches across multiple machines. When the data is split into a small number of files, the preparation job can be parallelized and thus run faster. In addition to Amazon Spark EMR clusters, you can also use other tools, such as Amazon SageMaker pipes and AWS Glue (depending on the dataset size). There are also many third-party solutions, such as Big DL in Spark<sup>3</sup> that run on Spark or Python, which you can integrate into your existing data preparation pipelines.

During the data loading process, new data is fed to GPU workers to train the DL algorithm. As a general rule, DL data loaders should be able to read data continuously from contiguous locations, store data in a compact way, load and train in different threads, and actively converse RAM. Ideally, all data processing should be run on the CPU side, with the CPU processing the next batch of data so that it's ready to be fed to the GPU. We recommend that you do not use GPU for data processing. Instead, only use your GPUs for training the DL models to make sure that no consumer or producer overlap occurs between the CPU (producer) and the GPU (consumer). In some situations, such as image manipulation, data preparation can be compute intensive. In these situations, you can use an AWS Batch job, which provides access to GPU-enabled instances, to manipulate large datasets. Pairing the easy scaling and access to the spot instance pricing of AWS Batch with OpenCV acceleration on NVIDIA GPUs, can help you to efficiently prepare image datasets.



As a part of the loading process, data is shuffled (randomly sorted) into batches. For data fed in at scale, we recommend that you shuffle the data before the data loading process begins, and set the buffer size to a lower number for shuffling. To make sure that shuffling happens without negative impacts on performance, run this on small, partitioned files. We recommend that you run the loading process in parallel, and in some instances, it can be helpful to prefetch more than one batch, such as when the duration of processing time varies.

Most frameworks, such as Tensorflow, PyTorch, and MxNet, offer a data loading class that you can use to load files from disk. These functions call a data loader function each time the next chunk of data is needed, which allows you to process Big Data in batches. Many frameworks also include a data pipelines feature that you can use to write a custom pipeline in python code and library helper functions. Because there is more than one option for a single framework and there are no universal formats (such as Open Neural Network Exchange Format ONNX<sup>4</sup>) available, data pipelines can be difficult to move to another DL platform. There are also several open source libraries that enable parallel computing with task scheduling for analytics, such as Dask, Ray, PyToolz, and ipyparallel.

The process of training ML models can be the most compute intensive step in the ML process. Because model training is compute intensive, we suggest you complete vertical scaling before horizontal scaling. Moving from CPUs to GPUs for model training provides such significant performance increases that we do not recommend training complex ML models on traditional CPUs. If the training times on a GPU card are insufficient for your business needs, we recommend that you try a more powerful GPU before moving to multiple GPUs. Similarly, we recommend that you leverage multiple GPUs on a single node before you move to a multi-node solution. This approach generally provides the best performance and limits the complexity of the system until that complexity is necessary.

Before you make the choice to change from a single GPU instance to more complex training infrastructures, we recommend that you complete a step-by-step analysis process to make sure you consider all the implications. If a single GPU instance is not training sufficiently fast, the first thing to evaluate is GPU utilization. Currently, the most common approach to training DL models is to send batches of data to the GPU. The GPU runs the data through the model and then the model weights are updated. With this approach, the GPU goes through cycles: the GPU waits for data, computes that data, then waits for more data. If the data cannot be prepared for the GPU faster than the GPU is consuming the data, you have a data preparation bottleneck, and a faster GPU will not significantly increase the model training speed.



To help make sure that data preparation is not a bottleneck, most DL frameworks implement a data preparation framework designed to prepare datasets in parallel, generally using the CPUs, and storing the prepared datasets in memory for GPU consumption. When they operate ideally, these CPU tasks prepare data faster than the GPU can consume it, but the system cannot always keep up with modern GPUs. If GPU utilization during training is not maximized, first verify whether the compute resources can handle more processes (in python, but potentially threads in another language) dedicated to preparing data, because it's generally easy to increase the number.

When the CPUs cannot handle more processes, it becomes important to determine if the data preparation processes are IO limited or compute limited. If IO limits the data preparation, you can consider moving the data to a different data store. If the compute process limits the data preparation, first make sure that only necessary processes are running. For example, if the model takes in images at a resolution of 256 x 256 pixels, but the images are stored at a resolution of 1920 x 1080 pixels, it might be possible—depending on the algorithm—to first reduce all images to 256 x 256 pixels before the training process starts. This change reduces the time needed to load an image and removes some processing steps. In extreme cases, when you cannot reduce preprocessing, you might have to use a data preparation cluster to generate batches of data to feed the model. A data preparation cluster allows an arbitrary number of processes to be used to prepare the data.

If your single GPU is fully saturated and the training time is still not sufficient to meet your business needs, you can try a more powerful GPU, if one is available. Currently, the P3 instance family has the most powerful GPU (the Volta V100) on AWS. After switching to a more powerful GPU, you should repeat the process above to make sure that the new GPU has not moved the bottleneck from the GPU to the data preparation. If the GPU is still limiting and the training times are insufficient, then the next step is moving to a node with more GPUs.

A single node with multiple GPUs has some advantages over the same number of GPUs spread over many nodes. First, the communication between GPUs on a single node is often over NVLink and is substantially faster than traveling across the network to another node (regardless of whether nodes are in a placement group). Secondly, the movement of information between the GPU memory and system memory is faster than communication across the network. This allows many GPUs on the same node to more quickly aggregate their parameter updates than multiple nodes communicating across the network.



If the largest single node GPU system is not sufficiently fast and data preparation is not a bottleneck, a cluster of GPU compute nodes is a possible solution. Deep learning frameworks have different methods of enabling multi-node model training, so the ideal cluster setup depends on the framework. An overview of all frameworks is beyond the scope of this paper, but there are some commonalities to examine. To begin with, you must have network communication for both data loading and parameter updates, which makes network bandwidth and latency precious resources. Important first steps to optimizing distributed training in AWS include choosing Amazon Elastic Compute Cloud (Amazon EC2) instances with the highest bandwidth and locating all instances in a placement group. Algorithms that reduce network communication, such as Horovod<sup>5</sup>, and algorithms that lower precision representations of the parameters, are essential to create performance improvements because network bandwidth is limited.

#### Build Compute Clusters to Fit the Workload

A good default architecture for deep learning training should include the Amazon S3, Amazon EC2, Amazon Virtual Private Cloud (Amazon VPC), Amazon EC2 Auto Scaling, Amazon Elastic Container Service for Kubernetes (Amazon EKS), and AWS Identity and Access Management (IAM) services. Using a combination of these AWS services built in an AWS CloudFormation template, such as the deep learning CFN *cluster* in *Figure 1*, increases flexibility, reliability, and low-level transparency. Amazon EC2 Auto Scaling enables the application to scale dynamically from a few nodes to over a hundred, with the added benefit of providing multi-region coverage for resources in replica sets. When you put them in containers and control them with Kubernetes on Amazon EKS you create dependency isolation with a unified monitoring and logging framework. In addition, it gives you the benefit of separating the OS and device-driver layer dependencies. When you create a template for the application, you can identify potential bottlenecks and areas of improvement quickly. The flexibility of CloudFormation templates (or other infrastructure as code frameworks) enables you to scale and use resources on demand, which guarantees that your infrastructure is robust.



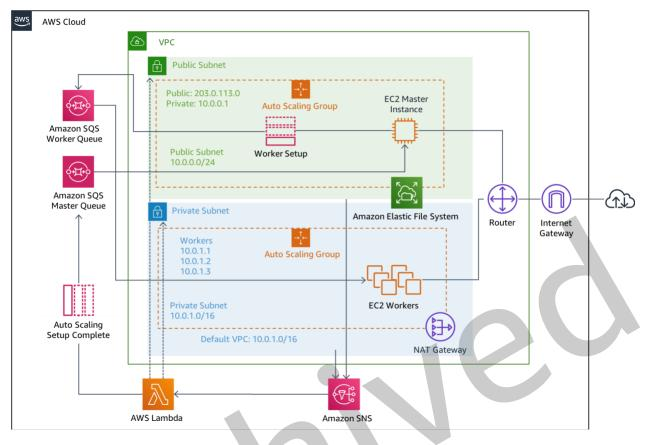


Figure 1 – AWS Deep Learning Cluster

A CloudFormation template for a deep learning cluster includes a VPC, a master instance with SSH connection access, Auto Scaling, SQS to configure master and workers, and security groups. In addition, it automatically creates an EFS mount for data access and launches activity monitoring with AWS Lambda and Amazon Simple Notification Service (Amazon SNS)<sup>6</sup>. For additional machine learning cluster architectural diagrams, see the Appendix.

Machine learning workflows can leverage different types of compute instances, depending on the size of the dataset and the complexity of the computational algorithm to be executed. The massively parallel nature of modern deep neural networks has been greatly aided by advances in graphics processing units (GPUs). NVIDIA has developed hardware and software specifically for common, deep learning operators. Amazon EC2 P3 instances deliver high performance compute with up to eight NVIDIA® V100 Tensor Core GPUs and up to 100 Gbps of networking throughput for machine learning and HPC applications. The recently added P3dn.24xlarge instance provides up to 4x the network bandwidth of a P3.16xlarge instance. With up to 100 Gbps of networking throughput, 96 custom Intel® Xeon® Scalable (Skylake) vCPUs, eight NVIDIA® V100 Tensor Core GPUs with 32 GB of memory each, and 1.8 TB of local



NVMe-based SSD storage, the P3dn.24xlarge instance types are optimized for distributed machine learning and HPC applications. The P3 family of instance types deliver up to one petaflop of mixed-precision performance per instance to significantly accelerate performance. P3 family instances can reduce machine learning training times from days to minutes, and can increase the number of simulations completed for high performance computing by 3–4x.

Limitations to GPU memory always provide a boundary as we continue to test larger Deep Neural Networks. This problem leads to smaller, mini-batch sizes and eventually limits the size of the overall model. Techniques such as reducing network size and cyclical learning rates can help, as do small changes such as gradient checkpointing and lowering the level of Floating-Point precision. Amazon CloudWatch provides a variety of tools to monitor not only GPU memory but also temperature, utilization, and other metrics. You can also configure alerts for these metrics, and enable detailed monitoring at the organization, user, and job level.

Although they are less commonly used because of a higher learning curve for utilization, FPGA (Field Programmable Gate Array) instance types offer specialized hardware acceleration that have shown advantages in time-to-results for machine learning applications. For less computationally intensive machine learning applications that do not require GPUs or high-memory inference studies, Amazon also offers a variety of CPU instances with memory, storage and networking options to fit your needs. For example, the Intel® Xeon®Scalable processors incorporated in Amazon C5 instances, with the optimized deep learning functions in the Intel MKL-DNN library, can provide sufficient compute capacity for some deep learning training workloads.

Advances in networking, such as the Elastic Fabric Adaptor (EFA) network interface for Amazon EC2 instances, also provide support for HPC workloads that require intense inter-node communication, such as computational fluid dynamics, weather modeling, and large-scale simulations.



#### Modeling Using Hybrid Infrastructures

Hybrid infrastructure architectures refer to the use of on-premises servers or edge computing device endpoints (*off-cloud*) together with *in-the-cloud* resources. There are many different use cases that are optimized by implementing a hybrid architecture. For example, these architectures can facilitate legacy IT application and data migration, provide *burstable* compute to extend the capacity of an on-premises datacenter, or provide an organization with a backup and disaster recovery solution.

AWS provides several services that support direct connectivity between on-premises networks and the AWS Cloud. Hybrid network architectures often use VPN services and AWS Direct Connect (DX) for connectivity to an AWS Region. In a hybrid network architecture, data transfer to Amazon S3 can take place over a private connection instead of using the default secure protocol (HTTPS) over the public internet. You can also use the Amazon S3 Transfer Acceleration service to complete transfers using the Amazon network and edge locations. You can implement AWS Identity and Access Management resources to manage the integrated networks of your hybrid architectures.

For both machine learning and deep learning applications, hybrid architectures can provide modularization of the analytical workflow to maximize the run-time efficiency and lower latency of your application. By training jobs in the cloud, you can leverage the infinitely scalable resources of the cloud. After a model is trained, it can be transferred to an on-premises server or edge device to run inference workloads. Hybrid architectures are also useful in cases where data privacy is a concern. In many cases, you might not want to have all of your raw data in the cloud. Instead, you can modularize the pre-processing steps for your models to implement an *off-cloud* feature extraction application to extract only those features necessary for model training. This reduces the level of information that is available for unsecure secondary inferences<sup>7</sup>.

Optimization of deep learning workload execution often includes limiting latency between the data to be analyzed and the source of compute capacity. AWS services such as AWS Storage Gateway, which combine multi-protocol storage capabilities with high network connectivity, can enable you to use hybrid deep learning workloads that require data migration or storage tiering to optimize for performance. You can also optimize performance by selecting job scheduling methods that leverage the compute capacity that is closest to the data source. When you deploy AI and deep learning to millions of connected edge devices, as happens with autonomous vehicles and synchronized smart cameras, we recommend that you create, train, and optimize your models in the AWS Cloud, and then deploy them for inference to NVIDIA Jetsonpowered edge devices (for example) using AWS IoT Greengrass. This architecture



enables edge devices to act locally on real-time data while leveraging the cloud for model management, which allows data to be returned to the cloud for durable storage and continuous model optimization. Data returned to the cloud and targeted to an Amazon S3 bucket can be used as a trigger in an automated CI/CD workflow by integrating additional AWS services such as AWS CodeBuild, AWS CodePipeline, Amazon CloudWatch, and AWS Lambda. You can also architect Lambda functions as AWS Step Functions dependencies for managing an Amazon SageMaker instance backed by HPC resources.

For DL or ML use cases at the edge that require memory-intensive processing, such as image collation and IoT sensor stream capture, AWS Snowball Edge provides a storage edge device that is enabled to run cloud services with specific Amazon EC2 instance types, as well as AWS Lambda functions.

#### Conclusion

Areas of machine learning, such as deep learning, are specifically amenable to the methods of high performance computing because they pose computationally bound problems that benefit from model and data parallelism. The I/O profiles for different machine learning and deep learning applications are varied, and the associated randomness results in significant performance challenges. Improvements to the compute layer—including faster processors and more cores—have enabled us to process larger data workloads using increasingly complex algorithms. Advancements in high performance parallelized file systems where metadata and I/O are managed by multiple or all compute nodes has enabled elastic scalability to meet processing demands.

When performing machine learning at scale, datasets often require pre-processing steps to partition the data for optimal processing. In general, a best practice is to pack the data in parallel, distributed across multiple machines. Compute machines recommended for HPC clusters used in ML studies depend on the size of the dataset and the complexity of the computational algorithm to be executed. In general, GPUs are recommended for compute-intensive workloads, FPGAs provide specialized hardware acceleration, and high-memory instances are recommended for running inference studies. Optimization of machine learning workload execution often includes limiting latency between the data to be analyzed and the source of compute capacity.



#### Contributors

Contributors to this document include:

- Mia Champion, Senior Data Scientist, Machine Learning Solutions Lab
- Amr Ragab, Senior Consultant, HPC
- Charles Frenzel, Data Scientist, Machine Learning Solutions Lab
- Tyler Mullenbach, Senior Data Scientist, Machine Learning Solutions Lab
- Jarvis Lee, Data Scientist, Machine Learning Solutions Lab
- Guarav Kaul, Senior Consultant, HPC

## **Further Reading**

For additional information, see:

- Eric Jonas, Qifan Pu, Shivaram Venkataraman, Ion Stoica, and Benjamin Recht. 2017. Occupy the cloud: distributed computing for the 99%. In *Proceedings of the 2017 Symposium on Cloud Computing* (SoCC '17). ACM, New York, NY, USA, 445-451. DOI: <u>https://doi.org/10.1145/3127479.3128601</u>
- Ben-Nun, Tal, and Torsten Hoefler. "Demystifying Parallel and Distributed Deep Learning: An In-Depth Concurrency Analysis." ArXiv:1802.09941 [Cs], February 26, 2018. <u>http://arxiv.org/abs/1802.09941</u>.
- Open Neural Network Exchange Format ONNX <u>http://onnx.ai/</u>
- Automated and continuous deployment of Amazon SageMaker models with AWS Step Functions. <u>https://aws.amazon.com/blogs/machine-</u> <u>learning/automated-and-continuous-deployment-of-amazon-sagemaker-models-</u> <u>with-aws-step-functions/</u>

#### **Document Revisions**

Date	Description
May 2019	First publication



#### Appendix

The following are two additional architectural diagrams for machine learning clusters.

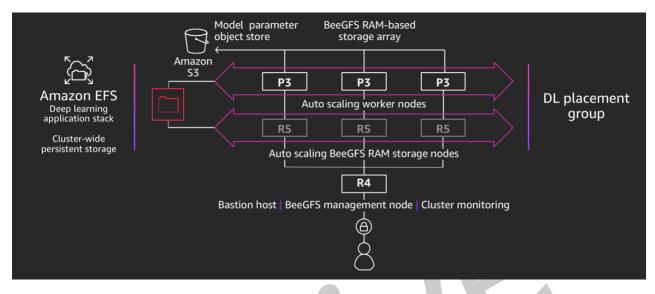


Figure 2 – Traditional HPC machine learning cluster

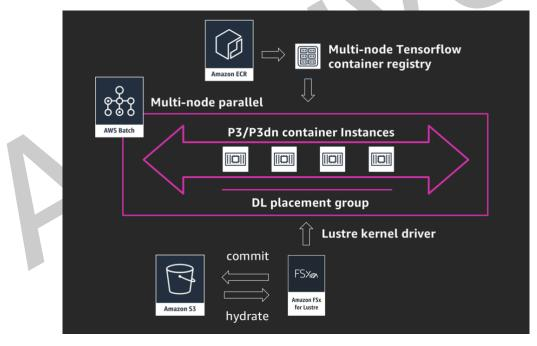


Figure 3 – Cloud Native machine learning cluster



#### Notes

- <sup>1</sup> M. Zaharia, M. Chowdhury, M. J. Franklin, S. Shenker, and I. Stoica. Spark: cluster computing with working sets. Proceedings of the 2nd USENIX conference on Hot topics in cloud computing, 10:10, 2010.
- <sup>2</sup> T. Hughes and S. Stefani. Build Amazon SageMaker notebooks backed by Spark in Amazon EMR. <u>https://aws.amazon.com/blogs/machine-learning/build-amazonsagemaker-notebooks-backed-by-spark-in-amazon-emr/</u>
- <sup>3</sup> Wang, Y., Qiu, X., Ding, D. et al. "BigDL: A distributed deep learning framework for big data" 2018. <u>https://arxiv.org/pdf/1804.05839.pdf</u>
- <sup>4</sup> Whitepaper: HPC on AWS Redefines What is Possible
- <sup>5</sup> Alexander Sergeev, Mike Del Blaso "Horovod: fast and easy distributed deep learning in TensorFlow" arXiv:1802.05799[cs.LG], Feb 15, 2018 <u>https://arxiv.org/abs/1802.05799</u>
- <sup>6</sup> <u>https://aws.amazon.com/blogs/compute/distributed-deep-learning-made-easy/</u> https://github.com/awslabs/deeplearning-cfn
- <sup>7</sup> Seyed Ali Osia, Ali Shahin Shamsabadi, Ali Taheri, Kleomenis Katevas, Sina Sajadmanesh, Hamid R. Rabiee, Nicholas D. Lane, Hamed Haddadi. "A Hybrid Deep Learning Architecture for Privacy-Preserving Mobile Analytics". arXiv:1703.02952 [cs.LG], Apr 18, 2018. <u>https://arxiv.org/pdf/1703.02952.pdf</u>

